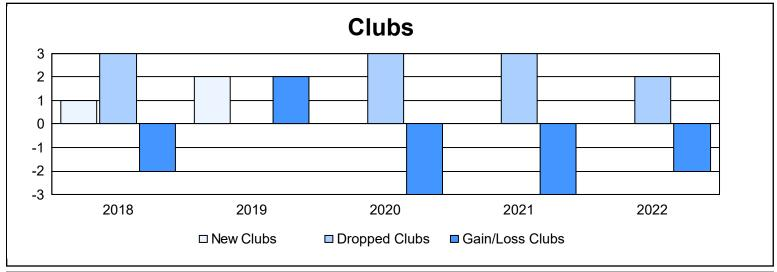
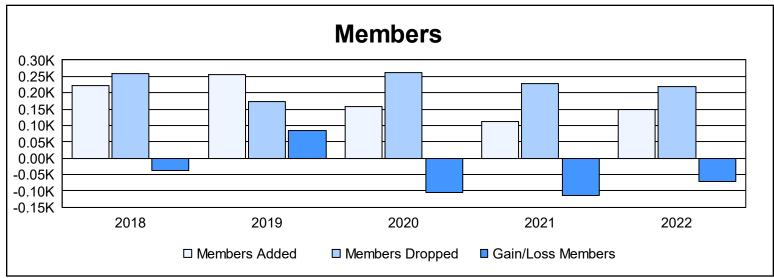
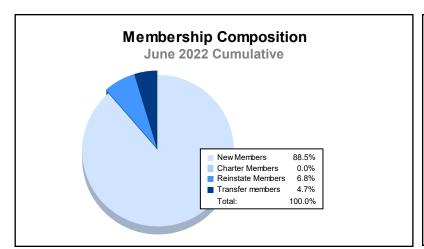
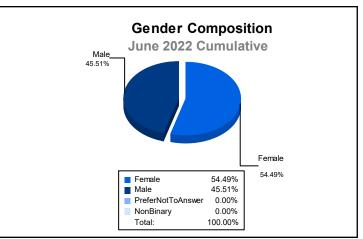
District LD 3 As of June 2022 Cumulative

Year	New Clubs	Dropped Clubs	Gain/ Loss Clubs	New Members	Charter Members	Reinstate Members	Transfer Members	Total Member Added	Total Members Dropped	Gain/ Loss Members
2017-2018	1	3	-2	161	35	10	16	222	259	-37
2018-2019	2	0	2	192	46	15	3	256	172	84
2019-2020	0	3	-3	145	0	3	9	157	261	-104
2020-2021	0	3	-3	97	1	12	2	112	227	-115
2021-2022	0	2	-2	131	0	10	7	148	220	-72
Average	1	2	-2	145	16	10	7	179	228	-49









MBR0065 Page 2 of 2 6/8/2023 7:57:11AM